

## **Makerspaces in Libraries: What Comes Next?**

**Kristin Fontichiaro** 

**University of Michigan School of Information** 

font@umich.edu | @activelearning

Slides: http://makinglibraries.si.umich.edu






Made possible in part by the Institute of Museum and Library Services RE-05-15-0021-15.


## As a whole, libraries are getting pretty good at






## Are we moving the needle fast enough?







What real problems are library-based making solving, and how do we know?

How could we grow
the maker
movement to
maximize
community impact?

How could we grow the maker movement to maximize community impact?

Fueling academic achievement

How could we grow
the maker
movement to
maximize
community impact?

Fueling academic achievement

How could we grow
the maker
movement to
maximize
community impact?

**Employment/job skills** 

			Employment		Change, 2014– 24		Median annual wage,
2014 National Employment Matrix title and code		2014	2024	Number	Percent	2016(1)	
Tot	al, all occupations	00-0000	150,539.9	160,328.8	9,788.9	6.5	\$37,040
	Personal care aides	39-9021	1,768.4	2,226.5	458.1	25.9	\$21,920
	Registered nurses	29-1141	2,751.0	3,190.3	439.3	16.0	\$68,450
	Home health aides	31-1011	913.5	1,261.9	348.4	38.1	\$22,600
	Combined food preparation and serving workers, including fast food	35-3021	3,159.7	3,503.2	343.5	10.9	\$19,440
	Retail salespersons	41-2031	4,624.9	4,939.1	314.2	6.8	\$22,680
	Nursing assistants	31-1014	1,492.1	1,754.1	262.0	17.6	\$26,590
	Customer service representatives	43-4051	2,581.8	2,834.8	252.9	9.8	\$32,300
	Cooks, restaurant	35-2014	1,109.7	1,268.7		14.3	\$24,140
	General and operations managers	11-1021	2,124.1	2,275.2	151.1	7.1	\$99,310
	Construction laborers	47-2061	1,159.1	1,306.5	147.4	12.7	\$33,430
	Accountants and auditors	13-2011	1,332.7	1,475.1	142.4	10.7	\$68,150
	Medical assistants	31-9092	591.3	730.2	138.9	23.5	\$31,540
	Janitors and cleaners, except maids and housekeeping cleaners	37-2011	2,360.6	2,496.9	136.3	5.8	\$24,190
	Software developers, applications	15-1132	718.4	853.7	135.3	18.8	\$100,080
	Laborers and freight, stock, and material movers, hand	53-7062	2,441.3	2,566.4	125.1	5.1	\$25,980
Š	First-line supervisors of office and administrative support workers	43-1011	1,466.1	1,587.3	121.2	8.3	\$54,340
	Computer systems analysts	15-1121	567.8	686.3	118.6	20.9	\$87,220
2	Licensed practical and licensed vocational nurses	29-2061	719.9	837.2	117.3	16.3	\$44,090
8	Maids and housekeeping cleaners	37-2012	1,457.7	1,569.4	111.7	7.7	\$21,820
7	Medical secretaries	43-6013	527.6	635.8	108.2	20.5	\$33,730
ע	Management analysts	13-1111	758.0	861.4	103.4	13.6	\$81,330
2	Heavy and tractor-trailer truck drivers	53-3032	1,797.7	1,896.4	98.8	5.5	\$41,340
<u>ק</u>	Receptionists and information clerks	43-4171	1,028.6	1,126.3	97.8	9.5	\$27,920
3	Office clerks, general	43-9061	3,062.5	3,158.2	95.8	3.1	\$30,580
12 / A   A   A   A   A   A   A   A   A   A	Sales representatives, wholesale and manufacturing, except technical and scientific products	41-4012	1,453.1	1,546.5	93.4	6.4	\$57,140
	Stock clerks and order fillers	43-5081	1,878.1	1,971.1	92.9	4.9	\$23,840
3	Market research analysts and marketing specialists	13-1161	495.5	587.8	92.3	18.6	\$62,560
3	First-line supervisors of food preparation and serving workers	35-1012	890.1	978.6	88.5	9.9	\$31,480
-	Electricians	47-2111	628.8	714.7	85.9	13.7	\$52,720
ribs://www.p	Maintenance and repair workers, general	49-9071	1,374.7	1,458.1	83.5	6.1	\$36,940

numbers in thousands

Fueling academic achievement

How could we grow
the maker
movement to
maximize
community impact?

**Employment/job skills** 

**Living productive lives** 

Fueling academic achievement

How could we grow
the maker
movement to
maximize
community impact?

**Employment/job skills** 

Living productive lives

So ... how will your library take the next step with its maker programming?

Kristin Fontichiaro | font@umich.edu | @activelearning | http://makinglibraries.si.umich.edu